Lighting control

Modern project solutions for houses and buildings





ELKO EP



We are traditional, innovative and purely Czech development manufacturer of electronic devices and we have been your partner in the field of electroinstallations for 26 years.

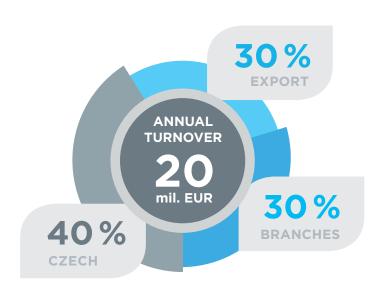
ELKO EP employs about 330 people, exports its products to more than seventy countries, and has representatives in thirteen foreign branches. Company of the Year of the Zlín Region, Visionary of the Year, Global Exporter of the Year, Participation in the Czech TOP 100, these are just some of the awards received. Still, we are not finnished. We are constantly striving to move forward in the field of innovation and development. That's our primary concern.

Millions of relays, thousands of satisfied customers, hundreds of our own employees, twenty six years of research, development and production, thirteen foreign branches, one company. ELKO EP, innovative- a purely Czech company based in Holešov, where development, production, logistics, service and support go hand in hand.

We primarily focus on developing and manufacturing systems for building automation in the residential, commercial and industrial sector, a wide range of Smart City facilities and the so-called Internet of Things (IoT).



Facts and stats



BRANCHES OVER
THE WORLDS

70
EXPORTING
COUNTRIES

330
EMPLOYEES

10 000
INELS INSTALLATION

12 000 000
MANUFACTURED PRODUCTS



WE ARE



DEVELOPERS

In the new R&D center,
more than 30 engineers
develop new products
and extend the functionality of
existing products



PRODUCERS

modern antistatic spaces, 2x fully automated SMD production lines, 2 shift operations.



SUPPORT

24 hours / 7 days / 360 days we not only provide technical support but also logistics.



SELLERS

personal access to more than 70 sales representatives in ELKO EP Holding provides impeccable services and superior products at an affordable price.

Why control the lights?

The utilisation of correct lighting (natural, artificial or a combination of the two) is extremely important because all types of lighting impact on a wide range of human actions. Some of which are essential for the physical and mental wellbeing and can greatly affect human health.

Therefore, in general light can affect and control the biological rhythm of the human body, and subsequently it is extremely important to pay adequate attention to the lighting design. Equally important, however, is the choice of a control system that can respond to various stimuli such as the current intensity of sunlight, the movement of people or a specific time of day.

The iNELS solution has a number of options to adjust the light to achieve the desired level of brightness, to choose the color of light within the RGB color model, choose the correct temperature light (on a scale from cool to warm white). The aim of regulation is to achieve maximum efficiency and to operate the lighting system to achieve comfort and savings simultaneously.





Savings

Highly energy-efficient operation while achieving maximum light comfort cannot be achieved without the perfectly designed control system. A range of measures also increases the comfort and use of the space which can achieve energy savings in the tens of percent's.




Comfort

A properly designed control system gives users tremendous comfort control. Some functions are performed completely automatically; sometimes the user is only required to press one key. Another benefit is the possibility to control the system remotely through mobile applications or computers.



Natural Light

Natural light has a positive effect on human physiology and contributes to energy savings. The control system suppresses the artificial lighting based precisely on the magnitude of the volume of natural light from the exterior. This is achieved by installing the appropriate sensors.





Brightness control, color and temperature

The lighting control has long since surpassed the inadequate function of just on or off. The iNELS control system allows according to the current user's request to automatically or manually change the intensity of the light, the color of light within the RGB light scale or the temperature range from warm to cool white.



Scenes and time functions

Whether it is a family home in which you press one button to adjust the atmosphere to watch a movie, or warehouse, in which lighting is suppresses during breaks in order to realise considerable energy savings. iNELS offers these possible solutions. Customization options to the investors requirements are huge.



Corridor Function

The corridor function reflects the installation of deploying a control system that brings comfort and economy at the same time. It is used e.g. In hallways with a minimum intensity of natural light, warehouses between racks or wherever is appropriate that artificial lighting is not turned off completely.

Options for Dimming Lights

The iNELS system provides fully comprehensive solutions, which makes it possible to control and dim all kinds of loads, from incandescent light bulbs with tungsten filament to halogen bulbs and up to the increasingly topical LED light sources. Control is made possible thanks to the wide range of dimmers to regulate their own light sources. A full range of units, controlling ballast O(1)-10 V analogue signal or digitally via DALI or DMX.

You can choose from many dimming or switching components, which are manufactured in various designs. You can use various components, to be installed in an installation box in the wall, DIN rail in a control cabinet or socket.

Types of light sources (loads):



R - Resistive

The resistive load is most commonly seen in traditional bulbs. The whole process operates on the principle of heating a thin, typically tungsten filament, which the electrical current flows through.



I - Inductive

It is an inductive load, which is characterized by particularly low voltage (12-24 V) Halogen lamps (i.e. Halogen), which are controlled by a coil transformer, whose principle is to pass voltage through the coil.



C - Capacitive

It is a capacitive load, which characterizes particular bulbs, fluorescent or halogen lamps controlled by an electronic transformer. The principle of electronic ballast, with which the lamp is switched on or off.



ESL - Energy Saving Lamp

Also known as a compact fluorescent lamp. The principle is that of a glass tube with the heating electrodes filled with mercury vapor through which discharge occurs.



LED - Lighting Emitting Diode

The semiconductor electronic component comprises of a P-N junction that emits light. Recently, a frequently requested type of lighting, which, thanks to low power consumption and easy manageability replaces the previously used conventional light sources.

LED bulbs (in sockets GU10, GU5.3, E27 or E14) / LED strip / Industrial LED Lighting / LED down-light and panels / LED tube.

Types of Communication (Interface):



DALI (Digital Addressable Lighting Interface)

Digital communication BUS developed to control lighting. It is an open protocol and international standard, which ensures compatibility with dimming ballasts from different manufacturers. The biggest advantage of DALI solutions is the possibility of individual settings for each light with very simple topology cabling. It is also possible to conduct BUS communication in parallel with power lines.



DALI (device type 8)

DALI8 utilizes all the advantages of the standard DALI BUS but also offers far greater opportunities in resource management with adjustable color temperature. Within one address information regarding temperature chromaticity (color temperature) and the desired intensity can be transmitted.



Analog signal O(1)-10V

Analog control method of ballasts O(1)-10 V using voltage signals is very reliable solution that is appropriate for smaller installations. In larger installations, this method of management requires an intensive amount of cabling.



DMX

DMX512 (Digital Multiplex) is a protocol for the digital transmission of control information; it is most frequently used for stage lighting and effects. Within the building, due to DMX it is easy to solve problems with color changes such as restaurants, spas, relaxation areas or facades of buildings.



PWM (Pulse Width Modulation)

Pulse Width Modulation or PWM is a method that utilizes the binary signal (log. 0 and log. 1) to regulate e.g. Brightness of LEDs. Important parameters are the frequency and duty cycle.



INFLS BUS Installation

Two-wire installation BUS with free topology cabling used to connect peripheral modules iNELS BUS to the central unit. Using these switching and dimming modules produces effective control systems bringing the desired comfort and savings.



RFIO Wireless Protocol

ELKO EPs' proprietary wireless protocol. Runs at a frequency of 868-915 MHz (according to regulations and standards in the country). Reliably transmits small data packets at transfer speeds up to 100 kbit/s and is completely fees or license free. RFIO protocol can be integrated with other wireless communication protocols and platforms.

Different ways to control the lighting

Lighting control via iNELS can utilize a wide range of options within the wireless and BUS wiring solutions. It is up to the user to choose which concept to use.

The concept is selected primarily according to the planned scope of wiring and the type of building in which lighting is controlled. Alternatively it is necessary access the lighting design and the access control system in the apartment, restaurant, wellness center, an office building or hotel.

The greatest advantage of the iNELS solution is its flexibility, which allows investors to modify the concept of control without costly and often complicated intervention to the buildings structure. In general, it is possible to control using the following options, which can be combined to create several levels of control from a very simple local control of wall switches or via touch panels e.g. Used in meeting rooms, and then through an application for smartphones or tablets, to web applications giving a truly complete oversight and allowing management of the whole building.



Wall Controller

Pushbutton controllers are available in wireless and BUS design and allow switching, dimming or the choosing of any lighting scenario. The great advantage is the possibility to change their functions without any building intervention.



Keychain / Remote Control

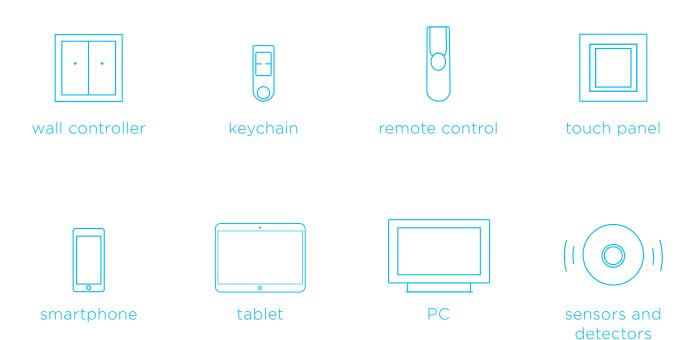
Very popular wireless controller in your pocket is a key fob with four buttons. A more comprehensive device is a remote controller with an OLED display, which can control up to 40 light fittings and 10 scenarios.



Touch Panel

Touch unit with color 3.5 "TFT display is available in wireless and BUS design and as well ass pushbutton controllers are part of the LOGUS⁹⁰ design series. Graphical interface is customizable.

iNELS system lighting controllers:









Sensors and detectors

Sensor controls light intensity illumination system automatically based on the contribution of natural light from outside. Motion detectors with the corridor function are also used to increase the comfort.

Smartphone/Tablet

iHC applications for smartphones and tablets are used to control the entire lighting system (and possibly all other technologies in the building) both centrally and remotely through Internet. Apps can be downloaded for free at Google Play and App Store.

Building management system

The communication driver can connect iNELS to BMS platform Niagara and create a truly extensive control system across the building. System management is possible from one place, and the system automatically sends notifications about past events.

Automatic regulation

Maintaining a constant level of illumination with regards to the volume of natural light in the office or warehouse hall undoubtedly brings many benefits to both the operator of the building, as well as users of the space. Likewise the lighting control is based on information about the movement of people, sunrise or sunset, or using any applicable timetables.

Long ago it was necessary to choose comfort or savings. Modern control system helps achieve both, i.e. maximum comfort while maximizing the most efficient operation. This requires information about the current state of the environment. Information obtained through various sensors and detectors, and on this basis the behavior of the system can be customized so that it is a natural part of the building.

Control units for lighting regulation

Separate units that are not connected to the system BUS. Their function is selected via potentiometer or DIP switches.



Twilight and light switch

SOU-3

Twilight and switch light switch is used for switching on or switching off of lights when there is an increase or decrease the intensity of daylight below or above the required level. Thanks to the outdoor design they are often used to control exterior lighting or public lighting.



Automatic light intensity controller

LIC-1 + sensor SKS

Automatic control maintains the illuminance value set for lighting in the room, thereby significantly contributing to energy savings. It is equipped with direct output for controlling LED, ESL and RLC lighting.



Automatic light intensity controller

LIC-2 + sensor SKS

Serves as an automatic lighting regulator in the room for dimmers and electronic ballasts with analogue voltage control signal 0-10 V or 1-10 V.



BUS sensors and detectors

System units that are connected by low-voltage BUS iNELS or DALI. Thanks to the mutual communication the control system is more efficient and brings more possibilities and advantages.



Ocupancy sensor

DMD3-1

Motion detector is designed for installation in the ceiling and is also equipped with an illuminance sensor The device can communicate through BUS DALI or iNELS.



Light intensity sensor

DLS3-1

Illuminance sensor measures the illuminance levels at the site and helps to regulate the lighting intensity of artificial light. The device may communicate through BUS DALI or iNELS and is done with outdoor coverage.



Wireless motion detector

RFMD-100

Motion detector RFMD-100 is designed for installation on the wall. It is a battery-powered wireless device equipped with an RF communication module.

What are building lighting control systems designed for?

Due to its modularity and topology iNELS is a very flexible solution for every buildings or property from small apartments to large warehouses. All this is possible thanks to the entire spectrum of dimmer components converters for analogue and gateways for managing digital signals.

iNELS is specifically used in projects located in flats, apartments, family houses and villas, restaurants and bars. iNELS has further proven a solution for wellness centers, museums and galleries, also chateaus as well as commercial premises such as shops, offices, conference rooms or lecture halls. A separate chapter is room solutions, starting from smaller pensions to truly vast complexes. The biggest savings iNELS brings is in the management of warehouses and light industrial buildings.





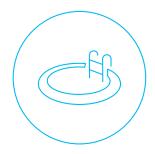
Home

In the home it provides a simple way of controlling lighting scenarios for various activities via a single button via wall controller or application on your smartphone or tablet.



Commercial

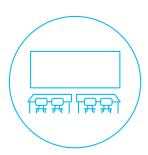
Within the commercial sector it represents a management system automating the processes associated with the right atmosphere not only in terms of opening hours, but also outside. You can also control exterior lighting.



Wellness

As part of wellness light atmosphere is very important, and therefore it is important that operators have an instant overview of the current scenarios at reception, which can also be fully automated.





Schoolroom

In the context of educational lecture rooms system provides an easy way to recall perfect scenario for lectures, presentations or screenings by one touch.



Office

Long-term employee satisfaction, is amongst other things associated with quality lighting in the workspace. It is a trend to save energy and money through the use of natural light from outside.



Production halls

In halls it is effective to use DALI communication that brings the best cabling topology and in connection with iNELS allows energy savings thanks to sensors, time schedules and other processes which can be supervised centrally.

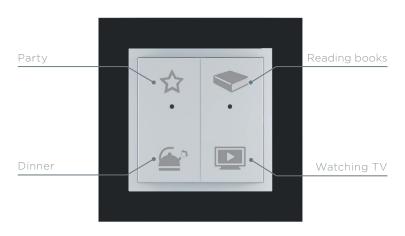


Apartment

Different times require different atmospheric lighting. Thanks to modern wiring changes can be made with a single touch.

From an early morning wake up to after going to bed in the evening and even during the night. Throughout the day, proper lighting is essential in any household, whether it is for reading a book, relaxing, dinner with your family or watching television. Choose the appropriate solution with the help of simple controls e. g. night corridor for a child going to the bathroom or an exit function, or turn off everything by pressing.







METALLO

CRYSTAL

Switches

Design LOGUS⁹⁰

The design product series LOGUS⁹⁰ offers a wide range of flips of different materials and frames of different materials (plastic, metal, glass, wood, granite), which can be combined. On request it is possible to print symbols on the flips for easy control.



ARBORE

PETRA

House and garden

The options for lighting solutions for the interior and exterior of the house are virtually limitless, as well as the control possibilities. iNELS wireless solution is suitable for reconstructions in which you can not excavate into the walls and adapt existing wiring or field BUS solution that is ideal for the implementation in a new house.

It's up to the user whether to embark on a wireless solution suitable for renovations, during which they cannot hack into the walls and adapt existing cabling, or whether they will choose the BUS solution, which is recommended when installing in their new house. Simple is good. So it is with both types of wiring with the emphasis on a more intuitive operation bringing the desired comfort. One of the most prized customer advantages of modern wireless or BUS wiring is the possibility of controlling the house and how the family gradually adapts and gets used to it. Without having to intervene in the construction.

Take advantage of the features controlled lighting, driveway lighting, scenarios in exterior and interior utilization using white or colored lighting, features the entrance and exit button, choosing the intensity, color temperature and illumination function or presence simulation at a time when no one is at home. INELS system is completely open to every request and desire.



Touch panel

FST3

Touch panel with 3.5 "LOGUS⁹⁰ display designed to centrally control the whole house from the temperature setting via control blinds, to a complete choice of light scenarios (even in combination with shielding techniques) to induce the necessary atmosphere.



Keychain

RF Key

Wireless transmitter equipped with four buttons allows you to switch and dim lighting, choose lighting scenarios but also control the irrigation or the entrance gate.








Hotel room

The right atmosphere helps create an environment where guests feel comfortable and relaxed. Equally important it also offers guests easy control of the entire room, which is not confusing and which in turn contributes to their overall satisfaction.

Unfortunately, we probably all know the feeling when on a business trip, after a day full of challenging business negotiations, you finally get into bed with the feeling that the closest switch will turn off all the lights in the room. On the contrary, it turns the wrong light. The only thing left is to get up again and go in search of the right switch. Elegant glass control panels iNELS in various colors enable the customization of the symbols regarding the specific function. It greatly simplifies and helps the guests to find the right buttons.





Touch panel

ЕНТ3

The hotel touch panel with a 3.5 "display, designed specifically for the needs of hotel guests, enabling temperature control, lighting, music and information "Do Not Disturb" and "Make Up Room".



Glass Bedside Panel

GBP3-60/B, GBP3-60/W

Multifunction controller designed to be installed near the bed for control of predefined functions and scenarios, such as Master OFF. It allows also easy charging for portable devices.

Commercial

It is not only the quality of products, the access and service on the part of traders and the environment in which they are presented that attracts customers to the products or services offered – today, all these aspects play an important role in gaining favor with the customers. The illumination colour and its intensity directly affect how the customer reacts to the products.

An appropriate management system helps these relatively complex and at first glance complicated lighting systems to be controlled simply and intuitively, sometimes even interactively. The simplest job in the commercial sector is switching on or off a neon sign on a scheduled basis or at dusk and dawn. The modern solution that iNELS offers goes much further and controls features via the touch unit that allows the operator to simply select the required lighting scenarios from one place.

For an interactive method of selling an invaluable aid is the tablet application iHC intended for lighting control. The controls are very intuitive and interpretation of its use is very natural. Less conspicuous solution can also be a wireless remote control. Especially in areas where there are often changes in interior layout a wireless solution is suitable this allows you to respond to these changes without unnecessary costs.





RF Touch

Wireless touch unit with 3.5" TFT display. Can control up to 40 lighting circuits. Choice of design according to the Interior.



Wireless controller

RF Pilot


Remote control for controlling up to 40 different wireless components for switching, dimming or choice of colors of light, option to choose scenes on the OLED display.



RFDA-73M/RGB

Dimmer for either RGB or three monochrome LED strips with PWM control outputs. Control of the dimmer is possible by wireless controllers or analogue voltage signal O(1)-10 V.





Boardroom

The conference room is a space in which the design now has the emphasis on quality interior, but also for technical equipment, including the lighting system.

Due to the many uses of conference rooms (meetings, presentations, projection, videoconferencing, etc.) this requires specific lighting conditions, it is necessary to create a flexible lighting system with which it is possible to operate, intuitively and naturally. In practice, this means to be able to recall a preset scenario with one click of a button or icon symbol indicating a specific function.

iNELS allows all this while elegantly solving the location of the controller on the glass wall of the room – using the sleekly designed wireless controller.





Switching actuator

SA3-06M

Multi-channel switching actuators allow easy creation of flexible lighting systems in which the change in a range of scenarios requires only software changes without the need to physically intervene in the cabling.



Control via tablet

iHC application

The current trend in controlling is the use of the tablet's built-in dock on a wall or desktop, the application also allows control of temperature, projector, screen and other technology in the room.

Restaurant

The feeling resulting from visiting the restaurant is influenced not only the food itself but also the overall atmosphere of the interior, to which light and music adds to the natural atmosphere.

iNELS can be controlled down to the last detail, and so actually both manages and indirectly enlivens the experience of the evening.

Using a central, highly intuitive and user-friendly operator interface, offers staff an ideal tool to change the atmosphere to suit the different evolving requirements depending on thematic focus of the evening and the chosen music genre. It is also possible to control the music in individual zones.



Control by tablet

iHC application

Tablet in a docking station located at a suitable location gives staff an easy way to control all scenarios and eliminates the confusing quantity of controllers for the individual circuits.







Glass Switch Button

GSB3-60/SB


Glass controller different colour versions and designs, white and black colours with LED, integrated temperature sensor and a choice of laser printing.



Dimmer controller

DIM-6

Power dimmer for loads up to 2 kW (expandable up to 10 kW). Can dim RL and RC load and can be controlled by potentiometer or signal O(1)-10 V.




Wellness

Imaginative, enjoyable and intimate lighting, each belongs to the relaxation center. Perhaps no other place offers so much space for creating elegant colour scenarios. They contribute greatly to evoke the relaxing atmosphere which visitors are looking for in wellness.

But a number of different types of light source to control and vary colour and intensity? And even within a single script? And how to solve the situation where it is necessary to modify some of the scenarios, without the need to intervene with the cabling?

The iNELS solution is a system that can manage all types of light sources. It is able to manage via iHC placed on a tablet, e.g. In reception.





Dimming actuator

DA3-22M

Universal dimming actuator for twochannel dimming LED, ESL and RLC loads. Maximum power consumption per channel 400 W.



Dimmer RGB strips

RFDA-73M/RGB

Dimmer for either RGB or three monochrome LED strips with PWM control outputs. Control of the dimmer is possible by wireless controllers or analogue voltage signal O(1)-10 V.

School room

Just as in office spaces as well as in classrooms and lecture halls the lighting design emphasis is on compliance with a wide range of parameters, which in turn significantly affects students and their concentration or activity during lessons.

As for the natural lighting, artificial lighting applies to (and of course is associated with) illumination, different color (or color temperature) and intensities induce in humans various processes. With the appropriate choice, it is possible to promote creativity or vice versa concentration.

In addition, the management system also takes care of the most efficient operation and maximum savings energy. The building manager has a perfect overview of the whole system and can control costs by switching off lights where they are no longer needed, centrally and remotely. The system is supplemented by suitable detectors can even respond to these completely automatically without operator intervention.



Glass Switch Button

GSB3-40/SB

Glass touch controllers with symbols. All versions are in the size of the module (94x94 mm). Individual symbols can be illuminated in one of seven colours. Rated current 25-40 mA from BUS.



Automatic light intensity controller

Automatic control of light intensity. which maintains the set illumination of light in the interior, depended on exterior light levels.





Office

Effective control of lighting in office areas plays an important role. As in the case of other areas the main goal is to achieve maximum comfort with the most efficient operation.

An employee comes to work, signs in with his ID card and the lighting will adjust its luminous atmosphere with regards to the current outdoor and indoor lighting conditions to his requirements to allow him to do his job. Sounds too futuristic?

Today, it is the management of a constant level of lighting cluster, in which the intensity of illumination artificial lighting is adjusted based on the contribution from natural light penetrating windows, a standard deployed in nearly every renovation and the construction of new premises. Along with controlled shielding it can achieve the optimal lighting comfort and optimum thermal comfort, which are two important aspects of employee satisfaction, combined with the most energy-efficient operation.



Control by smartphone

iHC application

The trend in smart office buildings can also give users the option to customize the thermal and visual comfort near their desks from their smartphone.



DALI light intensity sensor

DLS3-1

The Illuminance sensor is a very important element of providing information about the current illuminance, which is used for the most efficient operation of the entire system.





Industrial halls

Given the scale of lighting systems and their intensity energy use, the effective management of warehouse and production halls is a very important contributor factor to exciting energy savings.

Installing sensors to control light intensity plays a fundamental and pivotal role in achieving savings. They help keep the light at a constant illumination; this involves the system transmitting information about the current contribution of natural light penetrating the exterior windows or skylights. This allows the reduction of the artificial lighting illumination intensity. This function allows the desired energy savings to be made.

In addition the iNELS solution in automatic mode can be combined with different schedules for weekly modes, weekend modes and maintenance etc.



Control from one location

iHC application

Tablets or panels for the respective application allows easy switching, preset automatic modes or switch to manual control. Of course there is a distinction between user rights.









DMD3-1

Ceiling motion detector switches lights based on detecting movement inside. It is also equipped with a illuminance sensor for automatic regulation.



DALI light intensity sensor

DLS3-1

The sensor enhanced to the degree of protection IP65 can be installed outdoors. It allows the capture of the current light intensity, thus further enables to solve tasks in order to save energy.

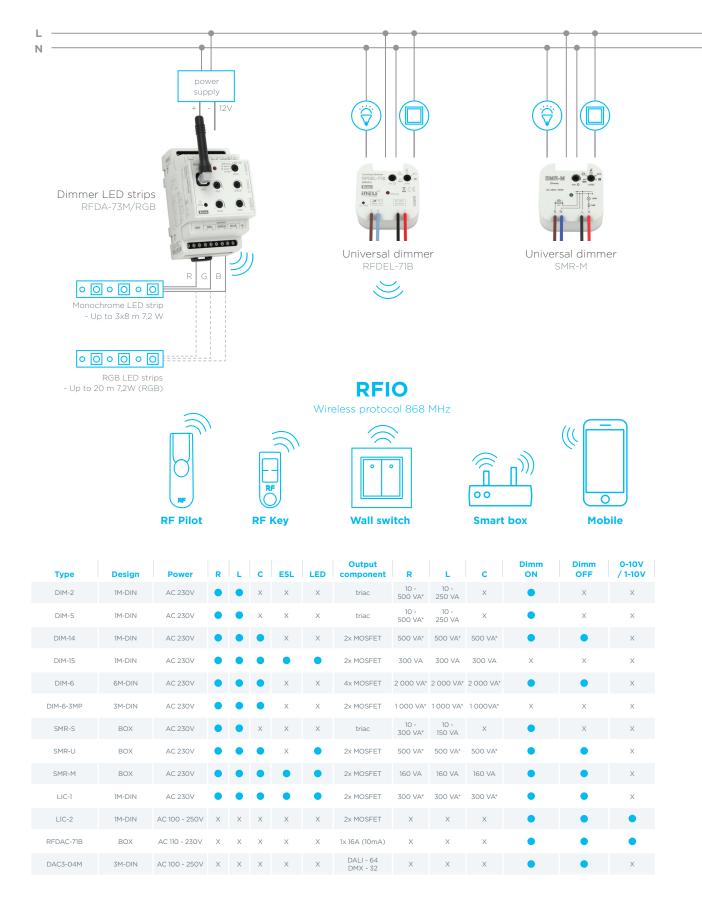


DALI/DMX Converter

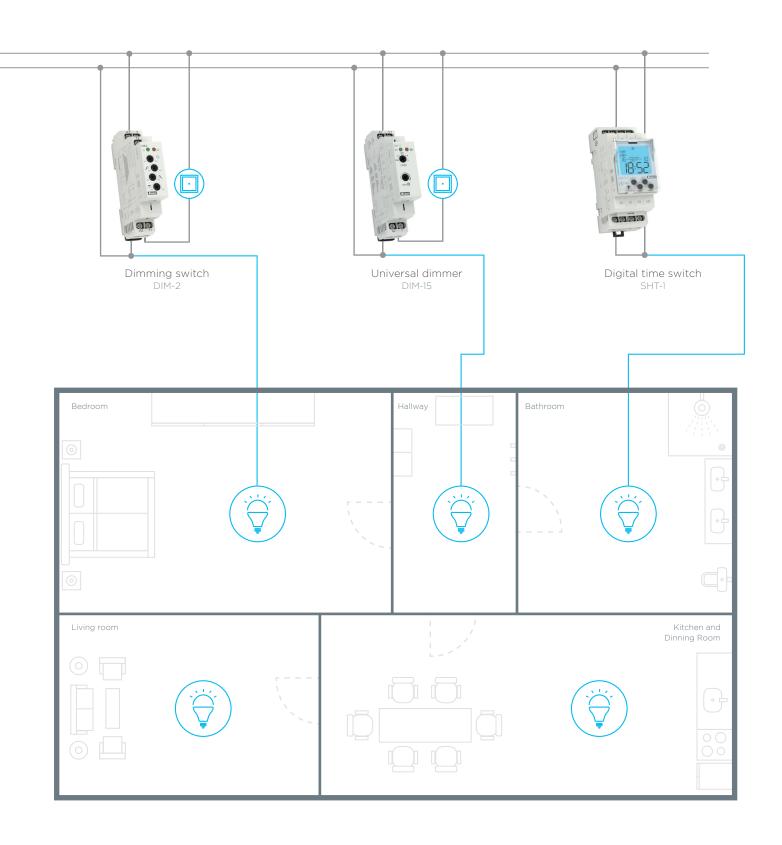
EMDC-64M

Gateway to communicate with the digital lighting ballasts. Up to 64 ballasts can be controlled from one gateway. Unit also supplies ballasts by voltage 16 V DC/250 mA.

Apartment

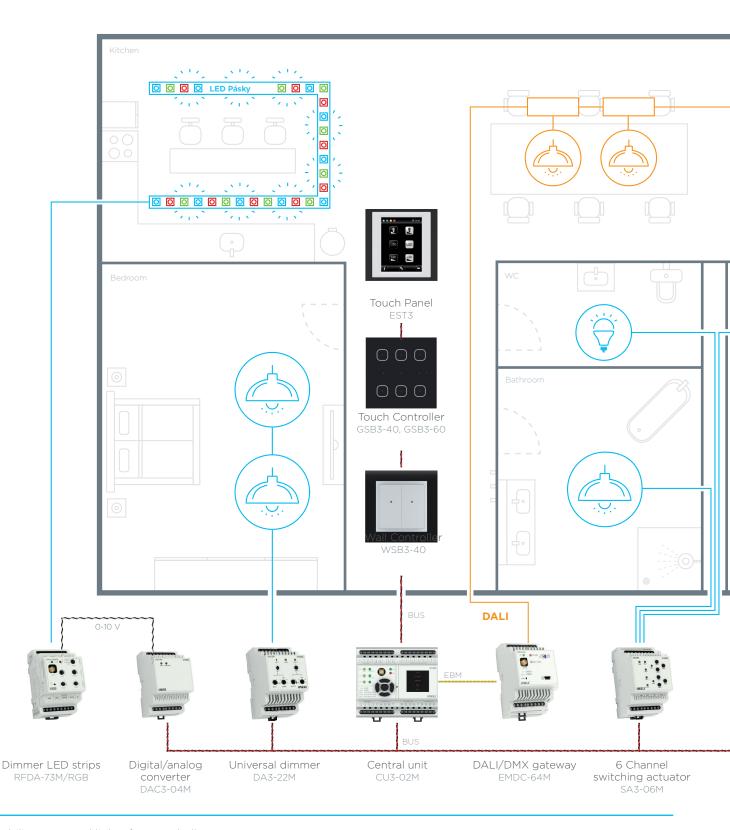


 $^{^{\}ast}$ When load is above 300 VA it is necessary to ensure sufficient cooling



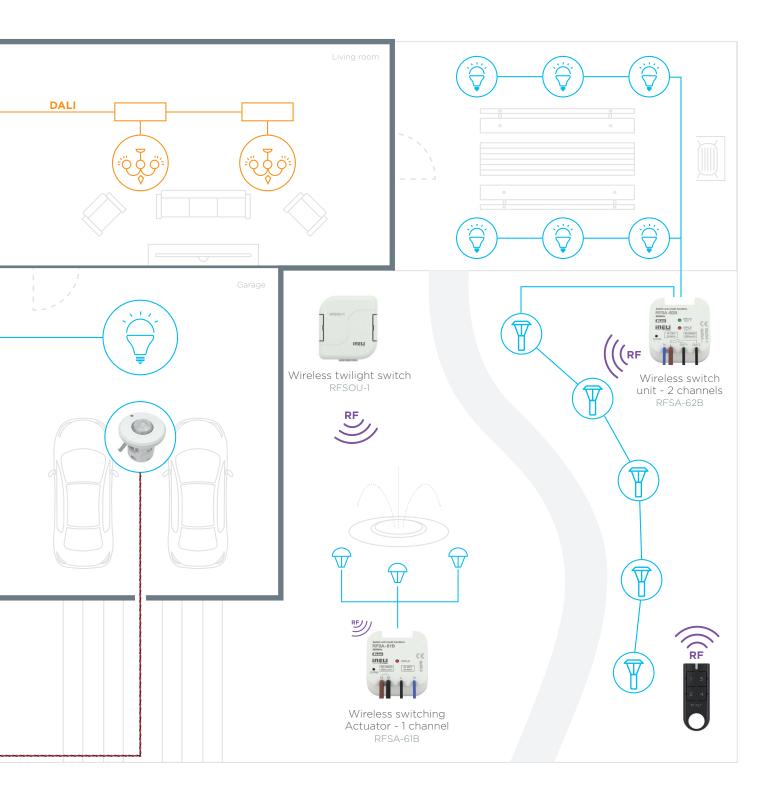
- control components of wireless applications
- turn off the lights with overrun time
- convenient control of RGB strips
- time switch illuminations on the basis of a set time

House



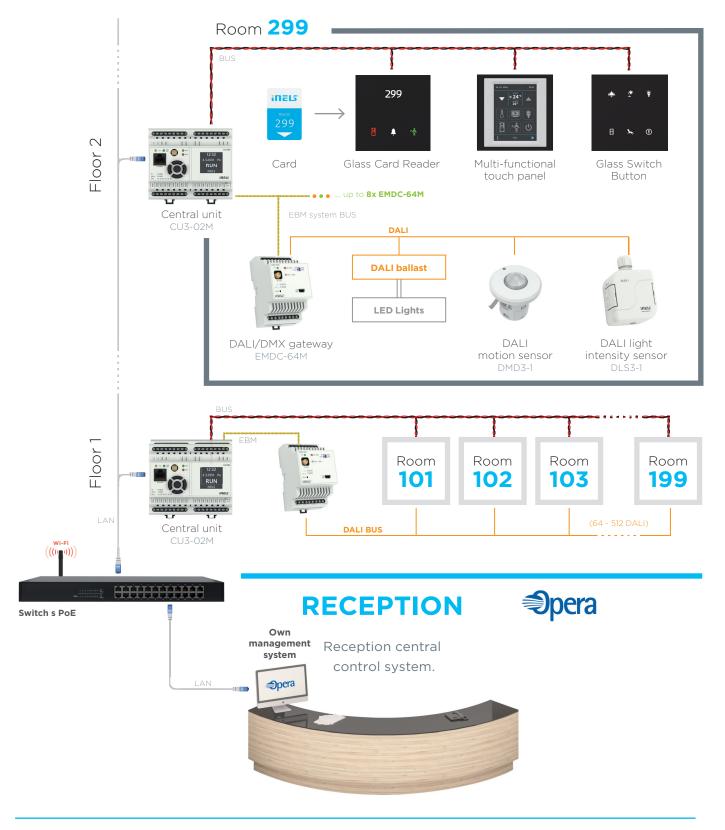
- ability to control lights for DALI ballasts
- the house is divided into several areas according to the type of light switching and dimming requirements
- control RGB LED strips for television viewing and lighting such as kitchen cabinets
- designed Wall actuator to control the lighting around the house or room

Garden



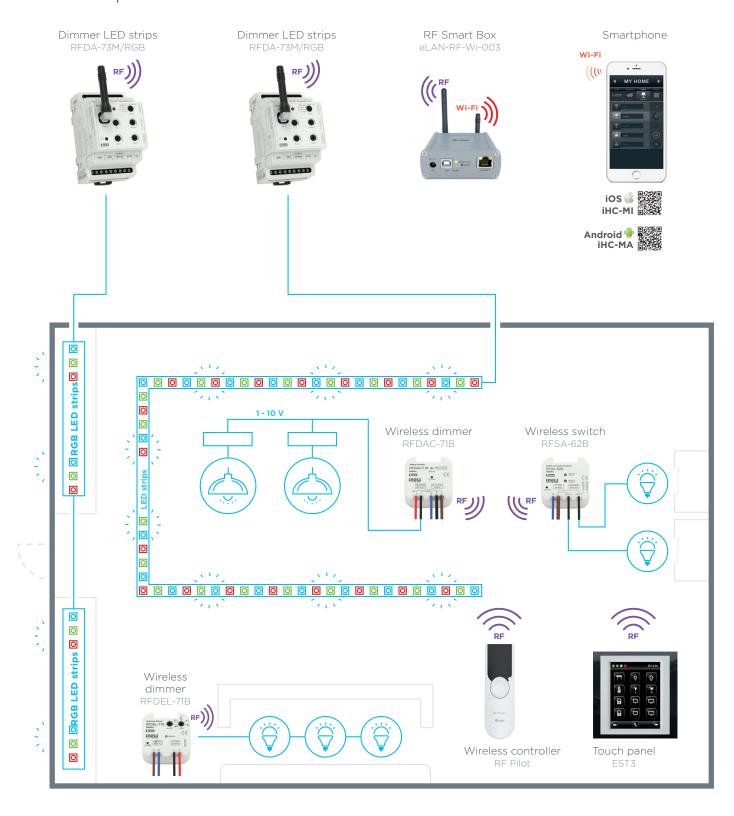
- \bullet ability to wireless control $% \left(1\right) =\left(1\right) \left(1\right) +\left(1\right) \left(1\right)$ and the garden
- switching of lighting on the basis of a twilight sensor, with the help of RF Key

Hotel room



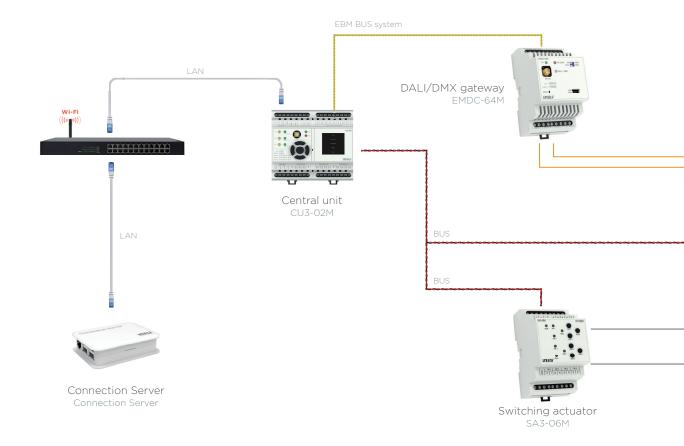
- central supervision of lights from an application or hotel system
- control room design using actuators
- use DALI communication to lighting control

Shop



- adjustable lighting scenes
- \bullet automatic switching of lighting scenes, changes, day and night mode
- \bullet control commercial area with a wireless remote, wall panel or application

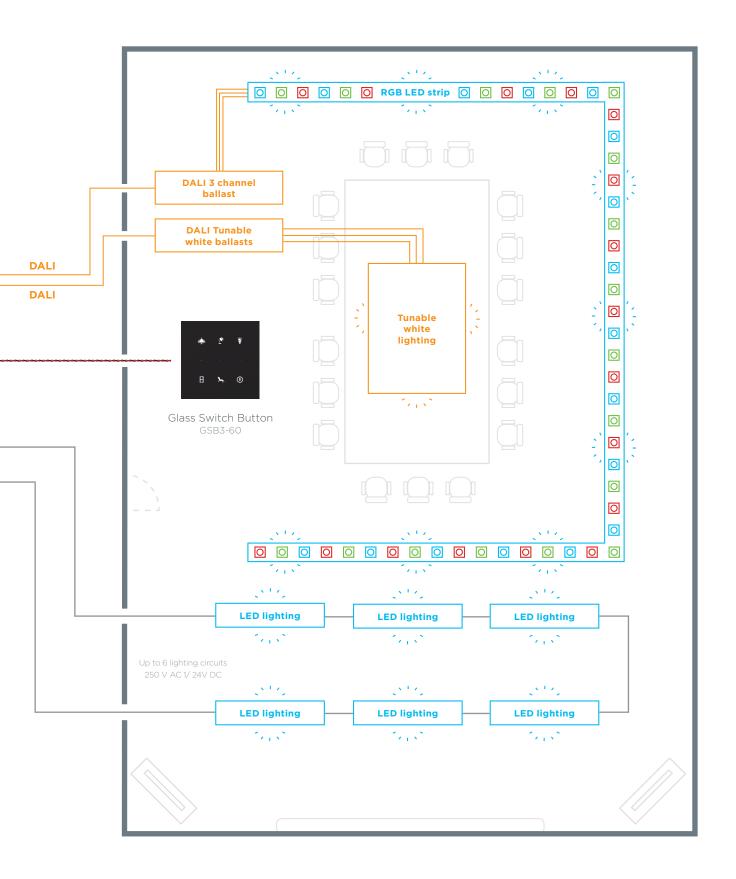
Conference room



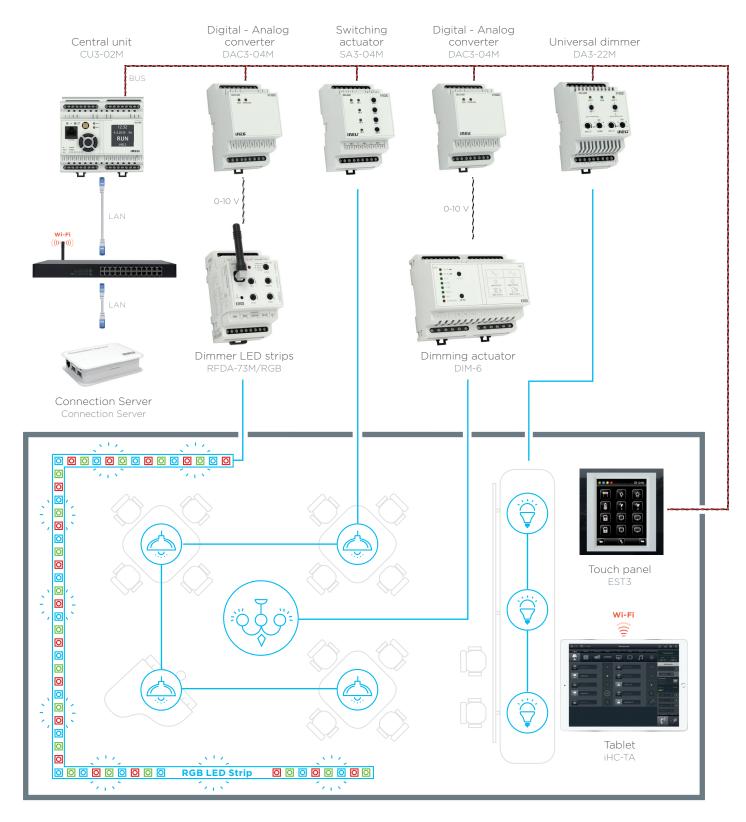




- lighting control using iHC and glass wall controllers with GSB laser etched printed scenes
- control RGB LED strips, panels and downlights, various RLC lighting
- setting the scene, dimming for presentations, negotiations or firm's advice, the ability to change the colour temperature of the white light for the selected operating states

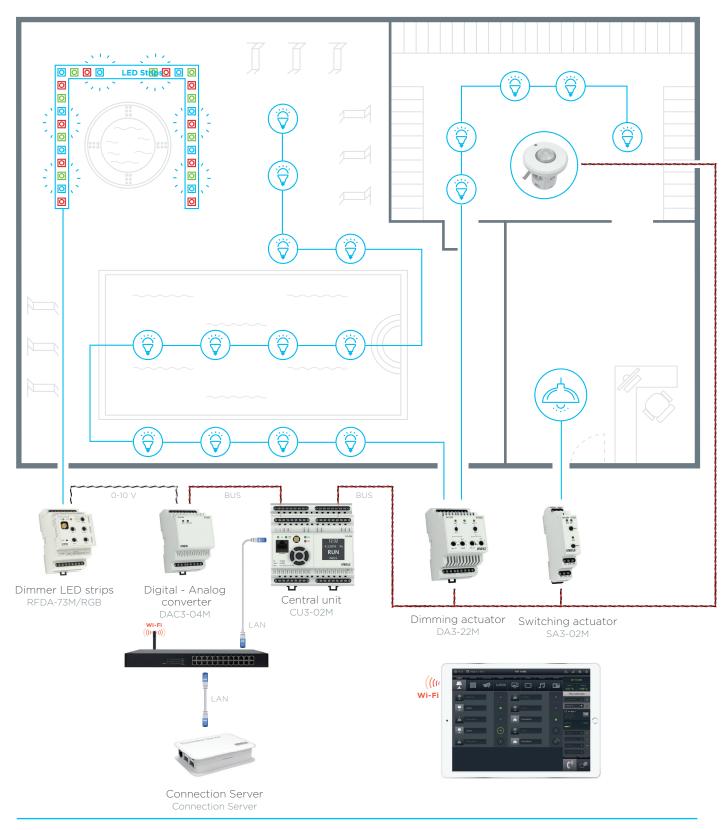


Restaurant



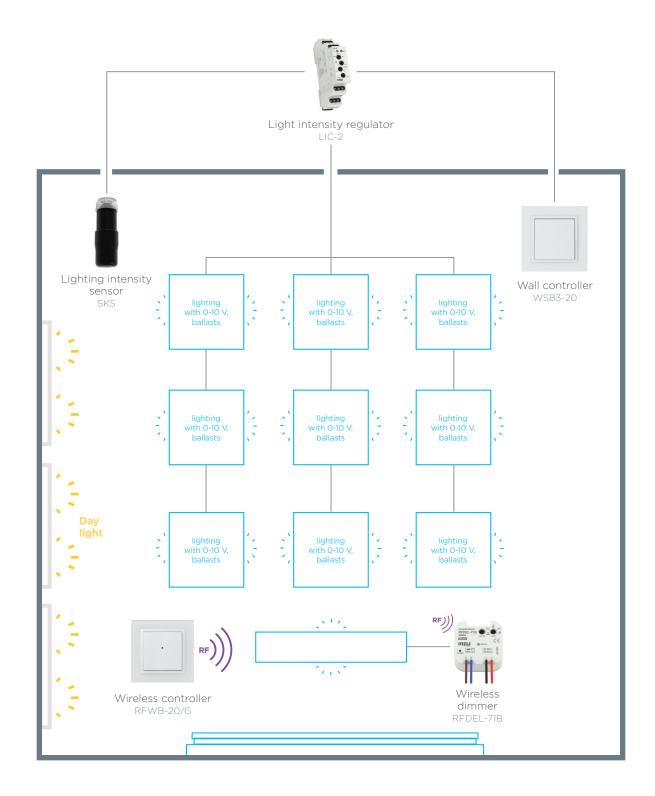
- control illuminations using designed actuators
- central control of the restaurant from an application on your tablet
- adjustable lighting scenes and time functions
- management of all kinds of loads R, L, C, ESL, LED

Wellness



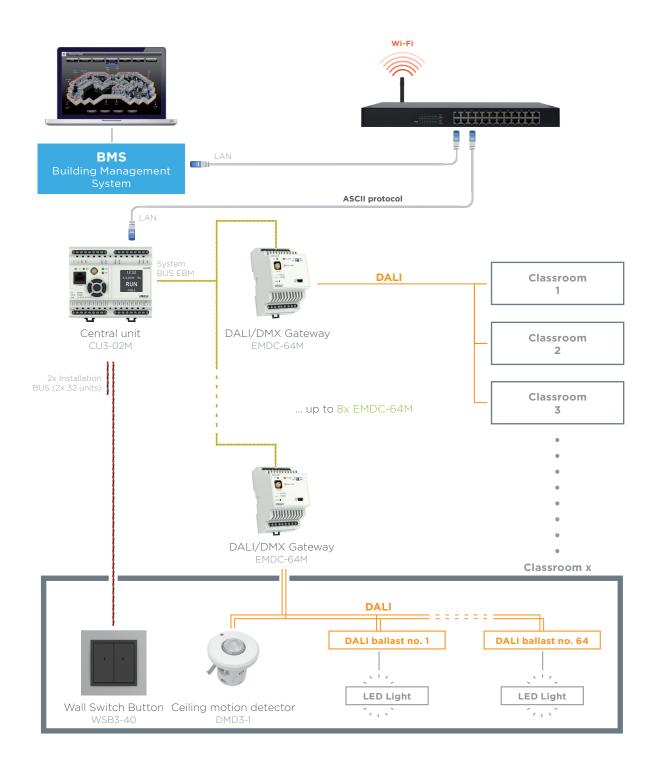
- control and selection of lighting scenes to evoke the atmosphere required
- centralized control of applications on mobile or tablet

School room



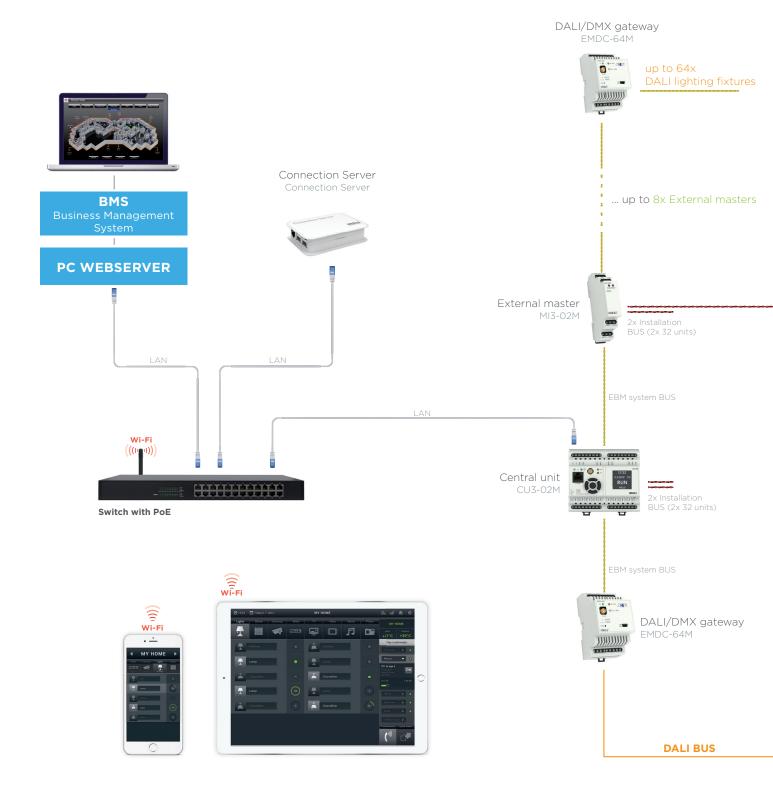
- economical solution for lighting control
- automatic control of lighting intensity regulator LIC-2
- variable lighting control without major renovations
- constant value of internal light based on external light
- function projection and lighting boards

Auditorium

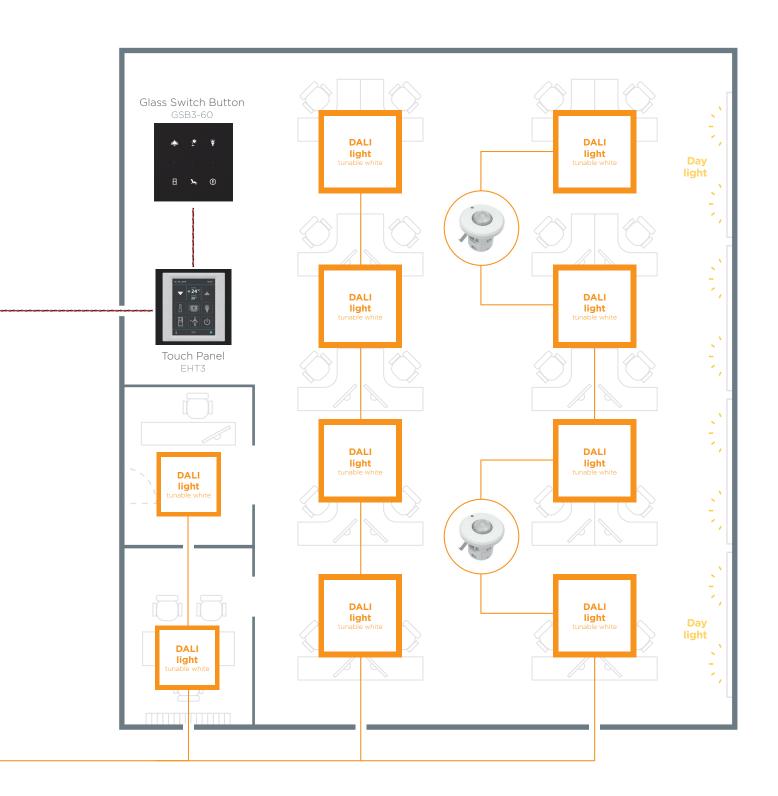


- fully automated School class with central supervision
- supervision by the central computer facility, management of lighting in buildings with a message of inoperative lamps
- control the light intensity of individual lights
- extension of the possibility of controlling blinds
- function, projection and lighting boards

Office



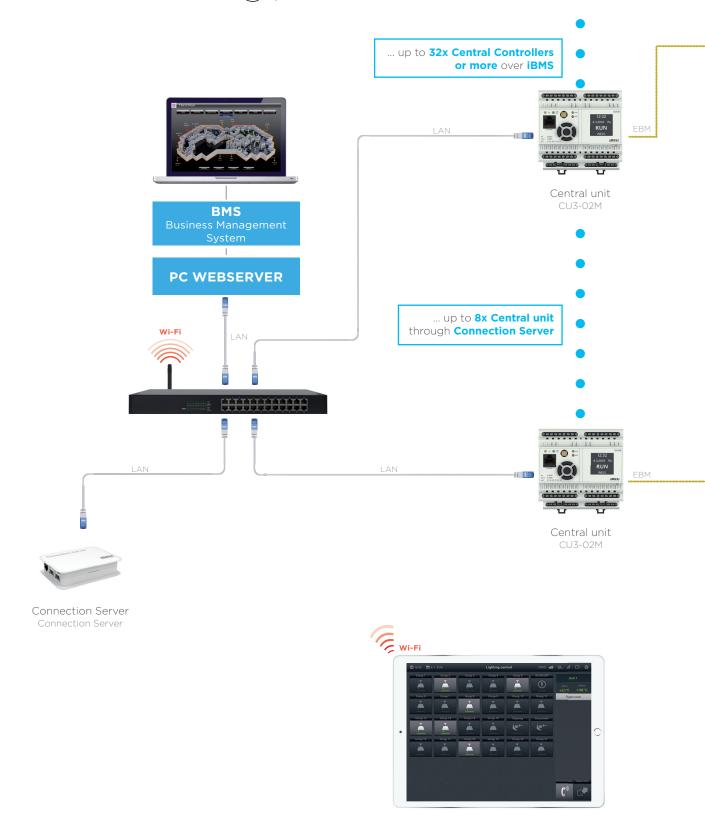
- use DALI communication for lighting control
- choice of color temperatures through DALI ballasts, Tunable white
- central control using your tablet or building management BMS
- if there is a large number of BUS units, upgradeable to external master MI3-02M



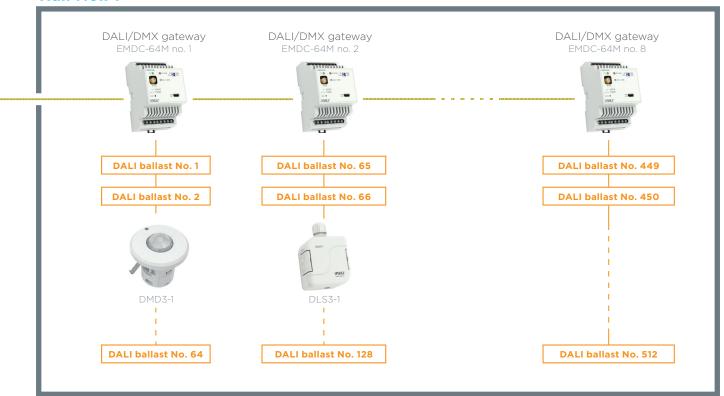
The possibility of extending BUS to include:

- temperature control
- twitching appliances
- blind control
- $\bullet \ \text{intercom} \\$
- audio / video zone

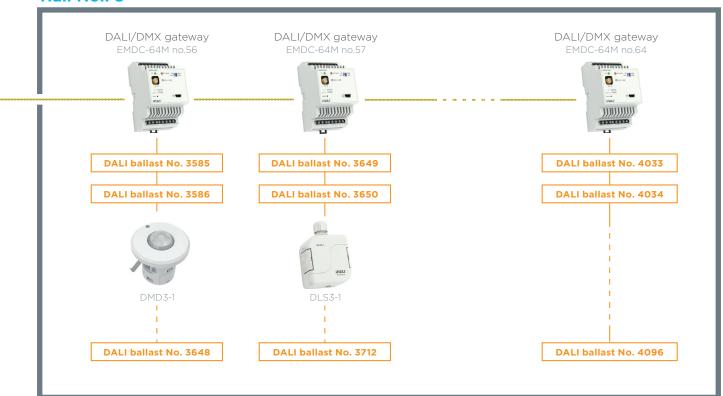
Manufacturing / stock



Hall No.: 1

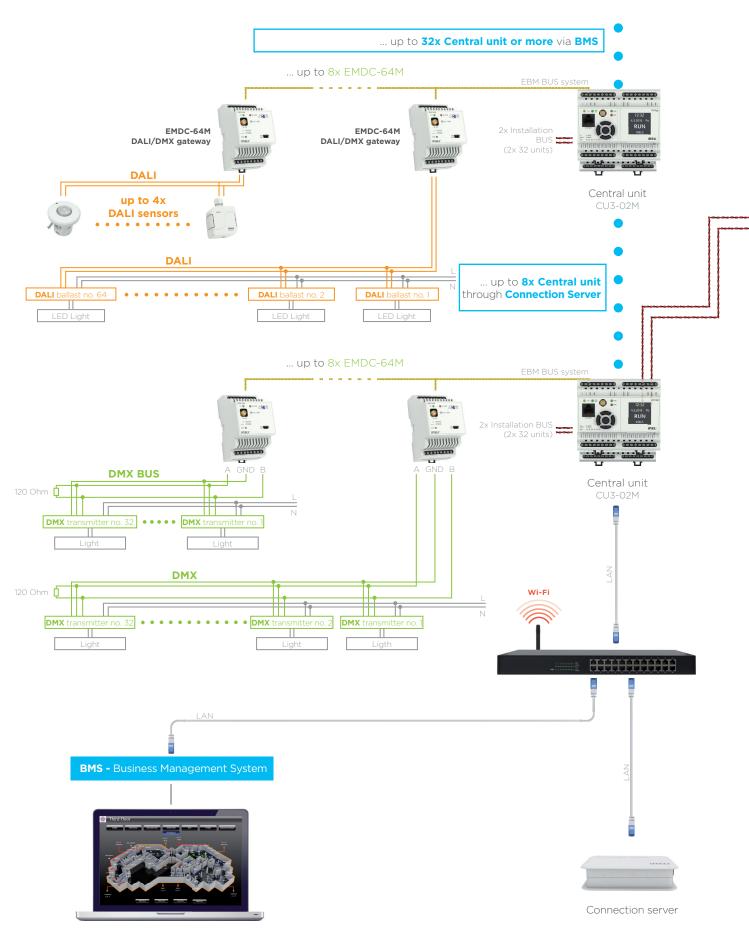


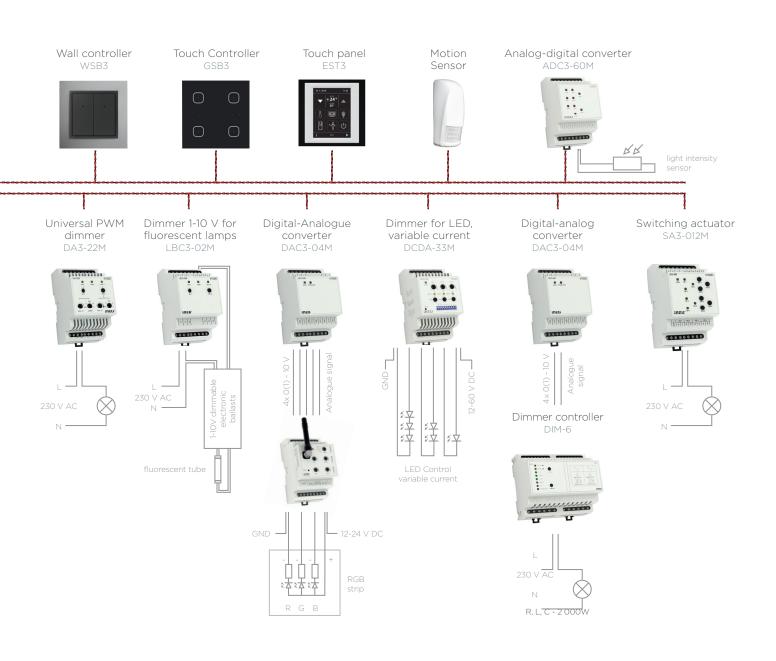
Hall No.: 8



- remote control lighting fixtures by a computer administrator
- ability to control lighting fixtures using a tablet
- controlling DALI ballasts of up to 4096 through Connection Server or more over BMS
- connection of sensors and detectors via DALI communication

Complete lighting control system

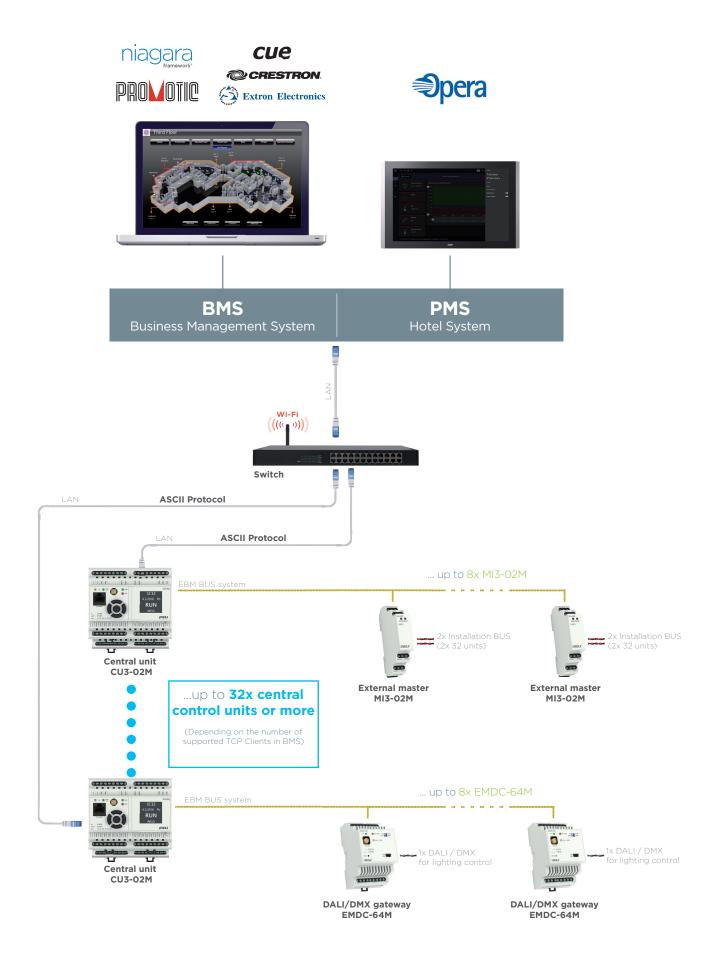




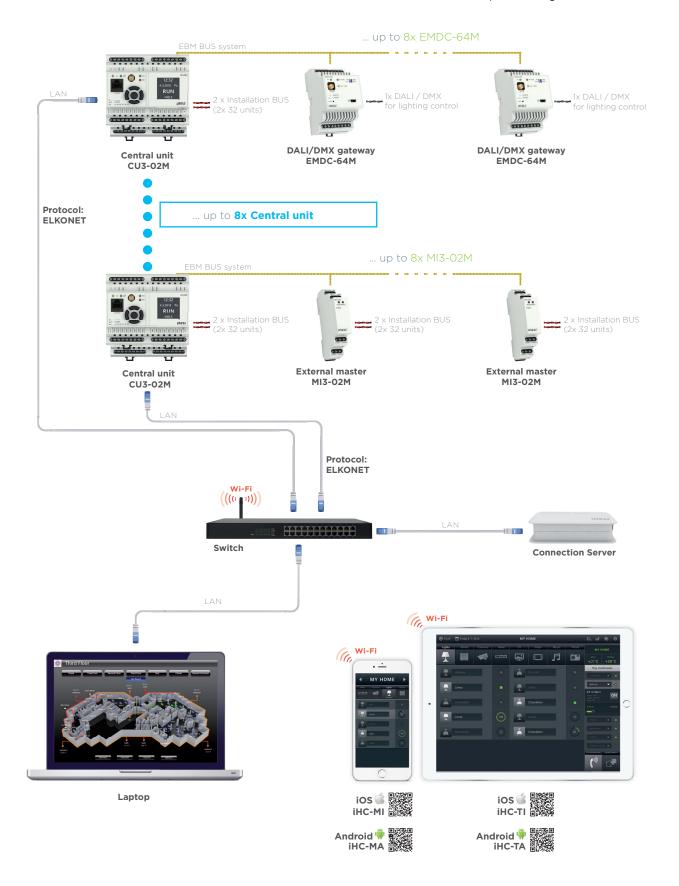




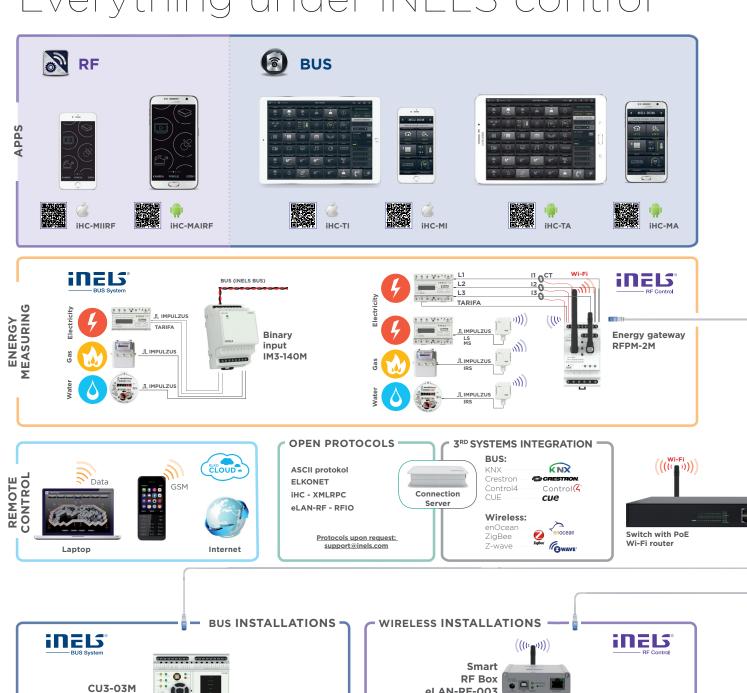
iNELS integration to BMS




More central units in one project

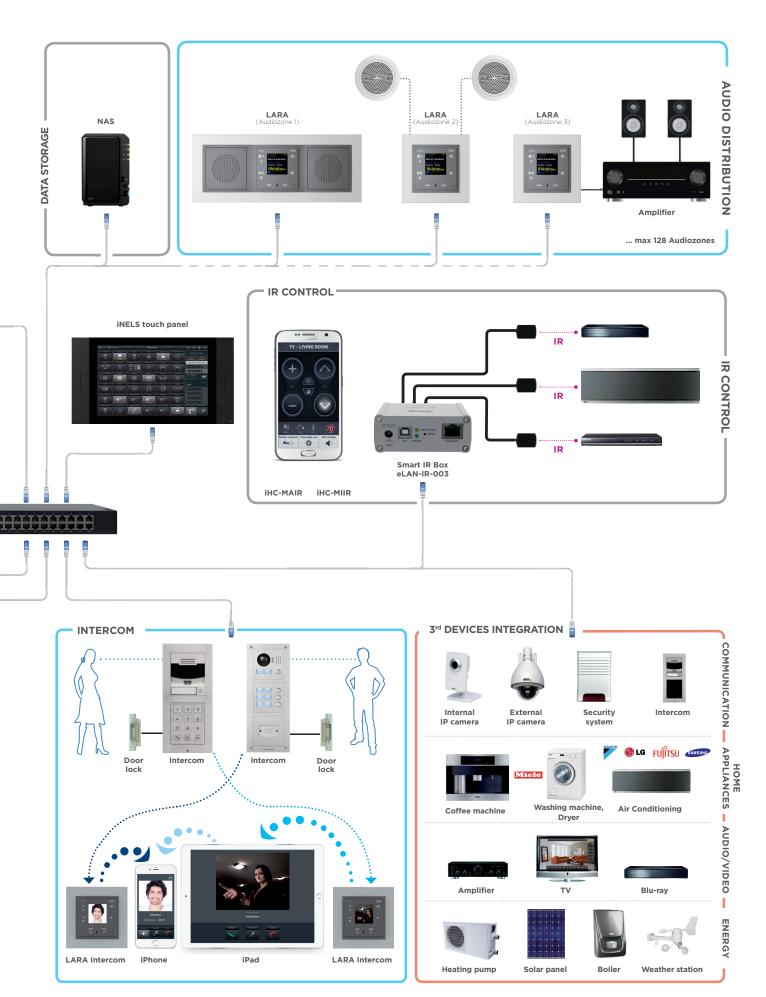


Everything under iNELS control









Wall controllers - switch

The control of lighting is possible in various ways, both locally as well as remotely. Conventional wall switches are being superseded by smart controllers with a wide range of options. Apart from functionality, however, emphasis is placed on the implementation of design.

Wall controllers can be customized to the customers needs, because it is composed of devices (conventional, wireless, BUS) the covers of buttons can be of different colors and frames, where you can choose plastic, metal, glass, wood or granite finish.

There are also extra units with touchscreen controls and glass with very pleasant touch controls. On the controller can be printed any of the buttons or engraved e. g. Company logo.


DESIGN LOGUS90



All of design series are in frame 1 to frame 4.

BASE and AQUARELL series and are in frame 1 to frame 5.

Horizontal or vertical position of the frame is possible thanks due to their systematic shape.




Examples of wall controllers - panels



Touch panel RF Touch, EST3, EHT3



Glass Switch Button with symbols GSB3-60/S



Glass Switch Button GSB3-80



Wall Switch Button WSB3-40, RFWB-40G



Wall Switch Button WSB3-20, RFWB-20G



Wall Switch Button with printing WSB3-40



Glass Bedside Panel 1 fold GBP3-60/1F



Glass Bedside Panel 2 fold GBP3-60/2F













British

Glass controllers are available in a sleek black and white design suitable for any interior.

Applications for all

By utilising iNELS Home Control (iHC) you can switch, dim, change color, control individual scenes and keep track of the current time-light scenes. Outside lighting can be controlled, thermal comfort (HVAC - heating, ventilation, cooling) shielding technology and other appliances. For greater security, it is possible to incorporate the access and security system.

Feature Summary

(a)	iNELS Home Control	App Store	Google play
	Lighting	\checkmark	\checkmark
	Blinds	\checkmark	\checkmark
	Socket	\checkmark	\checkmark
	Garage doors / gates	\checkmark	\checkmark
	RGB bulbs / LED strips	\checkmark	\checkmark
	Scenes	\checkmark	\checkmark
	Heating	\checkmark	\checkmark
	Multimedia	\checkmark	\checkmark
	Cameras	\checkmark	\checkmark
鱳	Air-conditioning	\checkmark	\checkmark
8	Recuperation	\checkmark	\checkmark
	Miele appliances	\checkmark	\checkmark
	Weather station	\checkmark	\checkmark
(1)	Energy Metering	\checkmark	\checkmark
8	Intercom	\checkmark	\checkmark
J	A/V appliances	\checkmark	\checkmark



View

Absolute control over the state of all technologies.



Lighting control

Easy setup of light scenes with one press - switching, dimming, color.



Blinds/Shutters

Optional individual or joint control of shading techniques.



Control HVAC

In each room you can set up the preferred temperature.



IP Camera

You can watch/monitor the security of your house from anywhere in the world.



Audiozone

Quickly and easily you can turn on music in the desired zone.

iNELS References

Customer satisfaction is our primary goal and a positive reference the greatest reward. Since we began supplying iNELS, we have performed over 3,000 installations in residential and commercial buildings.

Hundreds of diverse but standardized solutions for apartments, houses and villas in dozens of countries around the world, fully remote-controlled squash centres in Hungary, restaurants in Prague, Bratislava (Slovakia), Moscow (RU), Istanbul (TR) or Sopron (HU), and a discotheque in Kiev (UA), a summer residence on Mallorca (ES), and wellness centres in Petrovice (CZ) and Buddha Palace in Bhutan or Hotels in Istanbul (TR), Dubai (UAE) or Cyprus. You can find our systems installed and implemented in hundreds of locations across the globe.

We can introduce the iNELS system to various projects, whether it concerns the residential sector or commercial space.

Smart Home & Building Solutions for



Commercial



Wellness



Schoolroom



Offices



Industrial Halls

www.inels.com



Hotel Kempinski Bayterek

Almaty / Kazakhstan

- 5 star hotel
- lighting control in the public space
- more than 15 000 lights jare controlled via DALI protocol
- lights scenes



Jamie's Italian Restaurant

Budapest / Hungary

- iNELS BUS System is controlling lighting and terrace-cooling/ heating
- high voltage neon signs, lighting control



Badorka Balaton Aquarium

Balatonfured / Hungary


- iNELS controls all the lighting, for example the illumination of the aquariums
- speciality: there are no switches on the walls at all. Every light can be controlled via the 2 mounted tablets



Pest-Buda Bistro & Hotel

Vila

- Budapest/Hungary
- The oldest hotel of Hungary, which was built in 1696
- 10 rooms with unique luxury equipment with heating & aircondition
- Furniture & equipment has been renovated a few years ago
- Beskydy/Polsko
- iNELS bus system
- meteostation
- lighting scenes
- using by tablet, smart phones and EST3



Hotel Wyndham

Istanbul / Turkey

- more than 3000 lighting circuits are controlled through the DALI protocol
- another thousand lighting circuits are controlled via DA3-22M units

Dimmers for all kind of loads

		LED	bulb			LED	spotlights			LED panels					
		RF-RGB-LED-550 RF-RGB-LED-550			LED-550	DLSL-GU10-350-3K LSL-GU5.3-280-3K			LP-3030-3K LP-6060-3K			LP-6060-6K			
						4	1 1								
DAGE-NI B	SMR-M	yes/no	number	yes/no	number	yes/no	number	- -	-	yes/no	number	yes/no	number	yes/no	number _
6	LIC-1	√	21	\checkmark	21	√	45	-	-	-	-	-	-	-	-
- as	DIM-14	√	36	√	36	√	74	-	-	-	-	-	-	-	-
a a	DIM-15	\checkmark	21	√	21	√	45	-	-	-	-	-	-	-	-
255550	DIM-6	✓	50	√	50	√	50	-	-	-	-	-	-	-	-
	RFDSC-11 / RFDSC-71	✓	21	√	21	✓	45	-	-	-	-	-	-	-	-
POTAL TO SERVICE OF SE	RFDEL-71B	✓	11	√	11	✓	25	-	-	-	-	-	-	-	-
(C)	RFDA-73M/ RGB	-	-	-	-	-	-	\checkmark	3x10	-	-	-	-	-	-
	DA3-22M	✓	2x29	√	2x29	√	2x60	-	-	-	-	-	-	-	-
INTERPORT OF THE PARTY OF THE P	RFDAC-71B	-	-	-	-	-	-	-	-	√	50	√	50	√	50
Total	LBC3-02M	_	-	-	-	-	-	-	-	-	-	√	50	√	50

LED downlight			LED / RGB strips													
	DL-155-950-3K DL-205-1200-3K		LED str	ips 7,2W	LED stri	ps 14,4W	LED strips 19,2W LED strips 28		os 28,8W	RGB strips 7,2W		RGB strips 14,4W				
					00- D	1103						9×343× 8×84	¥ @	O x x Ox		
	yes/no	number	yes/no	number	yes/no	number	yes/no	number	yes/no	number	yes/no	number	yes/no	number	yes/no	number
	-	-	-	-	-	-	-	-	-	-	-	-	-	-	-	-
	-	-	-	-	-	-	-	-	-	-	-	-	-	-	-	-
	_	-	-	-	-	-	-	-	-	-	-	-	-	-	-	-
	-	-	-	_	-	-	_	-	-	_	-	_	-	-	_	-
	-	_	_	_	_	_	_	_	-	_	_	_	_	_	_	-
	-	-	-	-	-	_	-	_	-	_	-	_	-	-	_	-
	-	-	-	-	-	-	-	-	-	-	-	-	-	-	-	-
	-	-	-	-	√	3x8m	√	3x4m	\checkmark	3x5m	√	3x4m	√	20m	√	10m
	-	-	-	-	-	-	-	-	-	-	-	-	-	-	-	-
	√	50	√	50	_	-	-	-	-	-	-	-	-	-	-	-
	-	-	-	-	-	-	-	-	-	-	-	-	-	-	-	-

LED light sources that save

Nowadays we see a lot of light sources and confess distinguishing between them is quite difficult for the layman. Therefore, in the following lines we will try to explain how light sources on the market work and show you how you can control / dimmer them. Dimming can save up to 20% of the cost of the energy consumption for lighting. Moreover, thanks to dimming you can enjoy the magical atmosphere - whether it's for partying, reading, or watching film ...

Individual light sources differ from each other and that the principle on which they operate - we call it a "burden." Information about burden is important to enable you to select the right dimmers for your lights.



Member of Elko Holding

LED bulbs classic shape










Special bulbs









LED spotlights





LED downlight





LED spotlights












LED tube















System units



Central unit

CU3-01M

- · essential element of the
- 2x BUS, 1x EBM BUS
- Ethernet 100 Mbps
- Al 2x, 4x Dl, 1 DO



Central unit

CU3-02M

- · essential element of the system
- 2x BUS, 1x EBM BUS
- Ethernet 100 Mbps
- Al 2x, 4x Dl, 1 DO
- RF submodule



Central unit

CU3-03M

- · basic element of the system
- 2× BUS, 1× EBM BUS
- ethernet 100 Mbps
- 2× AI, 4× DI, 1× DO



Guest room bundle

CU3-04M (CU3-03M and EA3-022M)

- manages DND/MUR, lighting, HVAC and shading in the guest room
- · communicates with the BMS and PMS



Switching actuators Wireless switching actuators



Power supply

PS3-100 / iNELS

- 100 W
- supply voltage 100-250 V AC
- output 1: 27.6 V/3.6 A
- output 2: 12.2 V/0.35 A



Smart RF Box

eLAN-RF-003

- RF Control Box for control of units
- · thanks to RF smart box you can control appliances from iHC smartphone applications
- LAN connection



Switching actuator

SA3-02M

- · 2 changeover contact 16 A/AC1
- switching voltage 250 V AC1,
- control plugs, blinds, lights, appliances, etc.
- nominal current of 50 mA through the BUS



Switching actuator

SA3-04M

- 4x changeover contact 16 A/AC1
- switching voltage 250 V AC1, 24 V DC
- · control plugs, blinds, lights, appliances, etc.
- nominal current of 70 mA through the BUS



Switching actuator

SA3-02B

- 2x switching contact 8 A/AC1
- switching voltage 250 V AC1, 24 V DC
- · control blinds, lights, appliances, etc.
- · nominal current of 50 mA through the BUS







Switch socket

RFSC-61

- power supply: 230-250 V/50-60 Hz, 120 V AC/60 Hz
- load: 16 A
- time function (2 s-60 min)
- · control up to 32 channels (or control)



Switching actuator

RFSA-61M

- power supply: 110-230 V AC/50-60 Hz 12-24 V DC
- · load: 16A
- time function (2 s-60 min)
- control up to 32 channels (or control)
- · external antenna option



Switching actuator - 6 ch.

- power supply: 110-230 V AC/50-60 Hz
- load: 6 x 8 A
- six independent channels
- time function (2 s- 60 min)
- control up to 32 channels (or control)
- external antenna option



External master

MI3-02M

- allows for system expansion
- 2x BUS
- · communicates with the central unit over EBM



DALI/DMX gateway

EMDC-64M

- controls up to 64 DALI or DMX lighting ballasts
- · communicates with the central unit over EBM



GSM communicator

GSM3-01M

- the GSM gateway communica-tion iNELS between a GSM mobile phone
- supports up to 512 numbers
- · communicates with the central unit over EBM



BUS separator

BPS3-01M / BPS3-02M

- used for impedance separation between BUS networks
- supports 1x/2x BUS



22x Channels / DIN

SA3-022M

- 12x NO contacts 6 A /AC1
- 4x NO contacts 10 A /AC1
 4x SSR contactless 0,5 A /AC1
 equipped with 22 relay out-
- switching lighting and socket circuits



Switching actuator

SA3-06M

- 6xchangeovercontact8A/AC1
- switching voltage 250 V AC1, 24 V DC
- control thermo-regulation, lights, appliances, etc.
- nominal current of 60 mA through the BUS



Switching actuator

SA3-012M

- 12x switching contact 8 A/AC1
- switching voltage 250 V AC1, 24 V DC
- control thermo-regulation, lights, appliances, etc.
- nominal current of 20 mA/ 230 V AC



Switching actuator

SA3-01B

- 1x switching contact 16 A/AC1
- switching voltage 250 V AC1, 24 V DC
- · control of sockets, lights etc.
- · nominal current of 30 mA through the BUS



Outdoor switching act.

RFUS-61

- power supply: 230 V AC/50-60 Hz, 120 V AC/60 Hz,
- 12-24 V DC
- load: 12 A
- time function (2 s-60 min)
- control up to 32 channels (or control)
- IP 65 protection



Switching actuator

RFSA-11B

- power supply: 230 V AC/50-60 Hz, 120 V AC/60 Hz,
- 24 V DC
- load: 16A
- ON / OFF function
- control up to 32 channels (or control)
- · manual control via built-in buttons



Switching actuator

RFSAI-61B

- power supply: 230 V AC/50-60 Hz, 120 V AC/60 Hz, 24 V DC
- load: 16A
- time function (2 s-60 min)
- control up to 32 channels (or control)



Switching actuator - 2 ch.

RFSA-62B

- power supply:
 230 V AC/50-60 Hz,
 120 V AC/60 Hz, 24 V DC
- load: 2 x 8 A
- 2 independent channels
- time function (2 s-60 min)
- control up to 32 channels (or control)



Dimming actuators/Wireless dimming actuators



Dimming actuator

DA3-22M

- dual-channel universal dimming actuator
- · load type: LED, ESL, resistive, inductive, capacitive
- · maximum load: 400 VA for each channel
- · nominal current of 10 mA through the BUS



Dimming actuator

LBC3-02M

- two-channel dimming actuator for fluorescent lamp ballasts
- · analog output switches auto-
- matically relay contact
 2 0 (1) -10 V, 2x switching contact 16 A/AC1
- nominal current of 60 mA through the BUS



Dimming actuator

DCDA-33M

- · dual-channel actuators for dimming LEDs with variable shock
- component Power 12-24 V DC
- · control over BUS, DALI or DMX



Dimming actuator

RFDA-73M/RGB

- · dimmer (RGB) LED strips
- component Power 12-24 V DC
- maximum load 3x 5 A
- control signal 0 (1)-10 V (drive DAC3)
- · ability to control RF or BUS





Socket dimmer





- supply voltage (power): 230-250 V/50-60 Hz (300 VA) 120 V AC/60 Hz (150 VA)
- · load type: R, L, C, LED, ESL
- function of lighting scenes
- set minimum brightness
- control up to 32 channels



Universal dimmer

- the supply voltage (power): 230 V AC/50 Hz (160 VA) 120 V AC/60 Hz (80 VA)
- load type: R, L, C, LED, ESL
- control external button
- function of lighting scenes
- set minimum brightness
- · protection against overheating
- control up to 32 channels



Twilight switch

- power: 2x 1.5V AAA batteries
- range: 1 100 000 lx
- · twilight function/light switch
- timing (0-2 min)
- IP 65





A/D converter

ADC3-60M

- · analog-to-digital
- 6x analog input
- supports voltage, current and resistance signal
- nominal current of 100 mA through the BUS







Binary inputs

IM3-80B

- · input module for the connection of other designed buttons, detectors, etc.
- 8x digital input
- nominal current of 20 mA through the BUS



Transmitter module

RFIM-20B / RFIM-40B

- for installation under existing switch, switching to wireless
- power supply: 1x 3 V battery CR 2477 2x 3 V battery CR 2032
- 2 channel/4 channel



Lighting intensity regulator. Lighting intensity regulator.

- automatically regulates the intensity of lighting in the room
- controls the R, L, C, ESL, LED load
- settings by potentiometers • supply voltage 230 V AC
- maximum load: 300 W



- automatically regulates the intensity of lighting in the room
- serves as a control unit for dimmers and electronic ballasts 0-10 V/1-10 V
- · settings by potentiometers



Dimming actuator

DA3-06M

- · 6-channel universal dimming actuator
- · load type: LED, ESL, resistive, inductive, capacitive
- · maximum load: 150 VA for each channel
- rated current 10 mA from BUS



Control dimmer

DIM-6

- controls RL, RC load
- ability to control signal 0-10 V, 1-10 V
- maximum switching capacity: 2000 VA
- upgradeable 8 DIM-6-P 3M



Expansion module

DIM-6-3m-P

- expansion Module DIM-6
- controls the R, L, C load
- maximum switching capacity: 1000 VA
- maximum extension DIM-6 up to 10 000 VA



Universal dimmer

RFDEL-71M

- the supply voltage (power): 230 V AC/50 Hz (600 VA) 120 V AC/60 Hz (300 VA)
 load type: R, L, C, LED, ESL
- 0-10 V control signal or potentiometer
- · control external button
- · function of lighting scenes
- set minimum brightness
- control up to 32 channels



Input units



D/A converter

- converts into an analog voltage signal
- · 4x analog output
- management instance. RFDA-73m/RGB
- · nominal current of 50 mA through the BUS



D/A converter

DAC3-04M

- converter into an analog voltage signal
- 4x analog output
- management instance. RFDA-73m/RGB
- nominal current of 50 mA through the BUS



Binary inputs

IM3-140M

- input module for the connection of other designed buttons, detectors, etc.
- 14x digital input
- nominal current of 25 mA through the BUS



Binary inputs

IM3-20B / IM3-40B

- input module for the connection of other designed buttons, detectors, etc.
- 2x/4x digital input
- nominal current of 20 mA through the BUS



Digital time switch

- lighting switches automatically based on preset time
- · setting by buttons
- switching voltage 250 V AC1/
- maximum switching capacity 4000 VA/AC1, 384 W/DC



Staircase dimming switch

- gradual switching on and dimming of incandescent lamps
- dimming R, L load
- settings by potentiometers
- maximum load 500 W



Controlled dimmer

- dimmer R, L, C, ESL, LED load
- · settings by potentiometers
- voltage 230 V
- maximum load: 300 W
- 1 module design



Controlled dimmer

SMR-M

- dimmer R, L, C, ESR LED load
- · settings by potentiometers
- voltage 230 V
- maximum load: 160 W
- box design





Wireless control panel

RF Touch

- Touch panel with 3.5" display
- temperature control, lighting, dimming, scenes
- LOGUS⁹⁰ design



Remote Controls

RF Pilot

- 4 and 6 touch buttons
- integrated temperature and light intensity sensor
- option Icon
- · nominal current of 25-40 mA through the BUS





Wireless Keychain

RF Key

- 8 touch buttons
- integrated temperature and light intensity sensor
- nominal current of 25-40 mA through the BUS



Touch panel

EST3

- touch panel with 3.5" display
- temperature control, lighting, dimming, scenes
- LOGUS⁹⁰ design
- nominal current of 150 mA through the BUS



Wireless Switch

RFWB-20/G

- RFID card reader 13.56 MHz
- 6 touch buttons
- nominal current of 60 mA through the BUS



Wireless Switch

RFWB-40/G

- 2 buttons, design LOGUS90
- · integrated temperature sensor
- 20H version also equipped with humidity sensor
- 1 two-colour LED indication
- nominal current of 25 mA through the BUS



Wall Switch button

WSB3-20, WSB3-20H

- ullet 2 buttons, design LOGUS 90
- integrated temperature sensor
- 20H version also equipped with humidity sensor
- 1 two-colour LED indication
- nominal current of 25 mA through the BUS



Wall Switch button

WSB3-40, WSB3-40H

- 4 buttons, design LOGUS90
- · integrated temperature sensor
- 40H version also equipped with humidity sensor
- 2 bi-colour LED indication
- nominal current of 25 mA through the BUS



Control for Hotel rooms



Detectors and sensors



Touch panel

- Hotel touch panel with 3.5" display
- HVAC control, lighting scenes,
- information button "DND" and "MUP"



Glass Card Reader

- · panel indicating the status of the room
- RFID card reader 13.56 MHz • signaling "DND" and "MUP"
- · touch button for bell



RFMD-100

- power: 1 x 1.5 V AAA batteries
- detection angle of 120°
- radius: 12 m



Wireless Motion Detector Light Intensity Sensor

- BUS supply BUS or DALI
- detection range: 1-100000 lux
- IP65



Glass Switch Button

GSB3-40/SB / GSB3-60/SB

- 4 and 6 touch buttons
- integrated temperature and light intensity sensor
- option Icon
- nominal current of 25-40 mA through BUS



Glass Switch Button

GSB3-80/B

- 8 touch buttons
- integrated temperature and light intensity sensor
- nominal current of 25-40 mA through the BUS



Glass Card Reader

GMR3-61B

- RFID card reader 13.56 MHz
- 6 touch buttons
- nominal current of 60 mA through BUS



Glass Bedside Panel

GBP3-60/BL, GBP3-60/WL

- multifunction control unit
- lighting control from the bed
- ability to connect multiple devices to the network



Third party



iNELS Accessories



Connection Server

Connection Server

- communication with thirdparty devices
- allows control of units from iHC applications



INELS BUS Cable

- the BUS cable is designed specifically for iNELS
- has the best parameters for BUS wiring installation
- pair of solid copper wires with dimensions of AWG20 wires

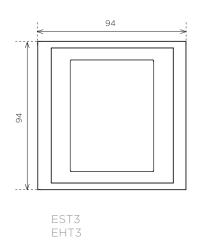


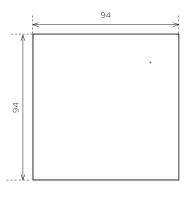
Ocupancy sensor

DMD3-1

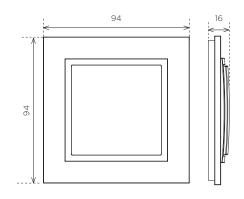
- BUS supply BUS or DALI
- integrated light sensor
- interior design
- scanning angle of 100°

Product dimensions



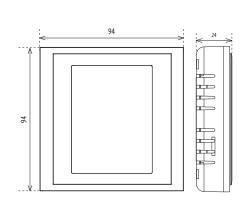


GSB3-40 GMR3-61 GSB3-60 GHR3-11 GSB3-80



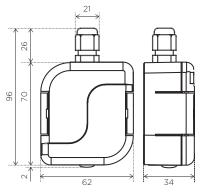
RFWB-20/G RFWB-40/G WSB3-20 WSB3-40

WSB3-20H WSB3-40H IDRT3-1



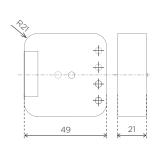
RF Touch

IP65



DLS3-1 SOU-3 RFSOU-1

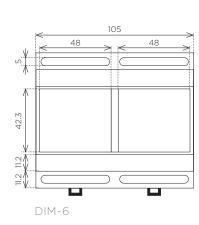
MINI



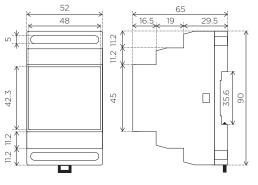
RFSA-11B RFSAI-61B RFSA-62B RFDEL-71B SA3-01B

SA3-02B SMR-S SMR-U SMR-M

6 Modul



3 Modul

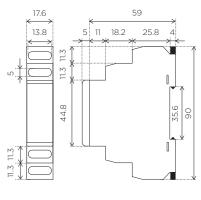


EMDC-64M IM3-140M DAC3-04M SA3-04M

SA3-06M DA3-22M LBC3-02M DCDA-33M

RFDA-73M/RGB RFSA-66M RFDEL-71M


1 Modul



MI3-02M BPS3-01M BPS3-02M

SA3-02M RFSA-61M

Installation options



1) Wall mounting

Wall mounting or installation in the installation box with a spacing of 65 mm.

RFWB-20/G	EST3
RFWB-40/G	EHT3
WSB3-20	GSB3-40
WSB3-40	GSB3-60
WSB3-20H	GSB3-80
WSB3-40H	GMR3-61
IDRT3-1	GHR3-11
DE Tarrala	

RF Touch

2) Prebuilt storage in the wall

RF Touch





3) Installation on DIN rail

DIN rail according to EN 615.

CU3-01M	DAC3-04M	RFSA-66M
CU3-02M	SA3-04M	RFDEL-71M
PS3-100/	SA3-06M	MI3-02M
inels	DA3-22M	BPS3-01M
SA3-012M	LBC3-02M	BPS3-02M
DIM-6	DCDA-33M	SA3-02M
EMDC-64M	RFDA-73M/	RFSA-61M
IM3-140M	RGB	

4) Installation into the installation box

Mounted in an installation box or built into the device.

RFSA-11B	SA3-02B
RFSAI-61B	SMR-S
RFSA-62B	SMR-U
RFDEL-71B	SMR-M
C A 7 O1D	

SA3-01B





5) Installation in the housing


RFSA-11B	SA3-02B
RFSAI-61B	SMR-S
RFSA-62B	SMR-U
RFDEL-71B	SMR-M
SA3-01B	


6) Wall mounting

DLS3-1 SOU-3 RFSOU-1

Others just resell

HOWEVER, WE DEVELOP AND MANUFACTURE PRODUCTS OURSELVES!











ELKO EP Holding





www.elkoep.com

Published: 01/2019 | 1st edition Modifications or amendments reserved.