

EAN code CRM-47: 8595188191210

Technical parameters	CRM-47
Power supply	
Supply terminals:	A1-A2
Supply voltage:	AC 230 V (50-60 Hz)
Consumption (max.):	3 VA/1.6 W
Supply voltage tolerance:	-15 %; +10 %
Time circuit	
Number of functions:	б
Time delay (t):	0.5 – 10 m (prog. 30 m)
Time setting:	rotary potentiometer
Time deviation:	5 % – mechanical adjustment
Repeat accuracy:	0.2 % – set value stability
Temperature coefficient:	0.01 %/°C, reference value = 20 °C (=68 °F)
Output	
Contact type:	1× closing (AgSnO2); closes potential "A1"
Current rating:	16 A/AC1
Breaking capacity:	4000 VA/AC1, 384 W/DC1
Inrush current:	30 A/< 3 s
Switching voltage:	250 V AC/24 V DC
Power dissipation (max.):	1.2 W
Mechanical life:	10.000.000 op.
Electrical life (AC1):*	100.000 op.
Controls	
Control voltage:	AC 230 V (50-60 Hz)
Consumption (max.):	4.5 VA/0.3 W
Glow lamp connection:	Yes
Max. current of connected	
glow lamps:	100 mA
Control terminals:	A1-S or A2-S
Impulse length:	min. 40 ms / max. unlimited
Reset time:	max. 320 ms
Other information	
Operating temperature:	–20 +55 °C (–4 131 °F)
Storage temperature:	−30 +70 °C (−22 158 °F)
Operating position:	any
Mounting:	DIN rail EN 60715
Protection degree:	IP40 front panel / IP20 terminals
Overvoltage category:	III.
Pollution degree:	2
Cross-wire section – solid/	max. 1× 2.5, 2× 1.5/
stranded with ferrule (mm ²):	max. 1× 2.5 (AWG 14)
Dimensions:	90 × 17.6 × 64 mm
Weight:	55 g
Standards:	EN 61812-1

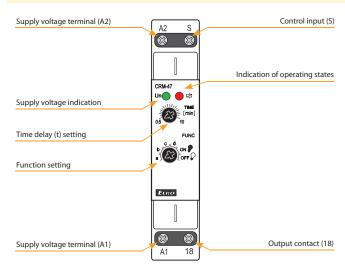
* For higher loads and frequent switching, it is recommended to strengthen the relay contact with a power contactor, e.g. the VSxxx contactor.

- Staircase switch enables delayed switching off of lighting on stairs, corridors, entrances, common areas or for delayed running of fans in the toilet or bathroom.
- The programmable staircase switch offers similar application possibilities as the CRM-4, while it is possible to extend the delay for functions a, b repeatedly by briefly pressing the control button (buttons). Each short press multiplies the time set by the potentiometer, i.e. setting the potentiometer to 2 minutes with three presses extends the delay up to 6 minutes. The maximum value of such an extended delay will always be 30 minutes, regardless of the number of presses.
- Long press (>2 s) can switch off the output prematurely and end the ongoing delay.
- Control input with the possibility of loading up to 100 mA load (glow lamp, LED in the button, etc.).
- Function (selectable by potentiometer on the front panel) a – STAIRCASE SWITCH, programmable with signalization
 - b STAIRCASE SWITCH, programmable without signalization
 - c MEMORY LATCH (press to switch on, press to switch off)
 - d MEMORY LATCH with delay

ON (permanently closed) - e.g. during cleaning, moving

- OFF (permanently open) e.g. when replacing luminaires.
- ZERO CROSS feature: closes the output contact when the voltage crosses zero.
- Adjustable time delay (t) 0.5 10 m.
- Handles surge currents up to 80 A.
- $\bullet\,$ 3-wire or 4-wire connection (input S can be controlled by potential A1 or A2) .

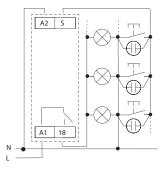
Description



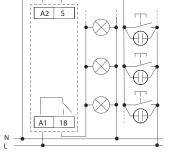
Connection

3-wire connection

4- wire connection

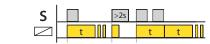


1



Functions

When switching between functions, the red LED flashes.



STAIRCASE SWITCH, programmable with signalization

The device timed the set time, 30 and 40s before the end of the time by double flashing of the luminaire announces the impending switch-off. You can increase the time interval by briefly pressing the button repeatedly. Suitable for resistive loads (e.g. bulbs).



STAIRCASE SWITCH, programmable without signalization

The device will timed the set time without flashing at the end of the interval. You can increase the time interval by briefly pressing the button repeatedly.

The function is suitable for loads that can withstand frequent switching on and off (eg energy saving lamps, LED bulbs).



MEMORY LATCH (press to switch on, press to switch off)

By pressing the button the output relay closes and by pressing again the relay opens.

This function is primarily intended for locations where long-term lighting (without timing) is desirable and the unit is controlled from multiple locations (e.g. in office buildings).

MEMORY LATCH with delay

6

0

Pressing the button switches the output on/off. If the output is not turned off during the set time "t", it turns off automatically after the timer. This function is suitable for places where lighting is often forgotten (e.g. toilets, corridors, cellars).

2

a

0