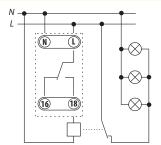


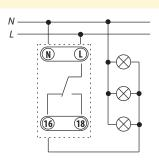
EAN code CRM-48: 8595188191227

CRM-48: 8595188191227	
Technical parameters	CRM-48
Power supply	
Supply terminals:	L-N
Supply voltage:	AC 230 V (50-60 Hz)
Consumption (max.):	3.9 VA/1.9 W
Supply voltage tolerance:	–15 %; +10 %
Time circuit	
Number of functions:	1
Time delay (t):	10 m – 30 m – 60 m – 90 m – 120 m – 180 m
Time setting:	rotary switch
Time deviation:	5 % – mechanical setting
Repeat accuracy:	0.2 % – set value stability
Temperature coefficient:	0.01 %/°C, at = 20 °C (0.01%/°F, at = 68 °F)
Output	
Contact type:	$1\times$ changeover (AgSnO ²); changes the potential "L"
Current rating:	16 A/AC1; 1 HP 240 Vac, 1/2HP 120 Vac; PD. B300
Breaking capacity:	4000 VA/AC1, 384 W/DC1
Inrush current:	80 A/20 ms (NO contact)
Switching voltage:	250 V AC/24 V DC
Power dissipation (max.):	1.2 W
Mechanical life:	10.000.000 ops.
Electrical life (AC1):	20.000 ops.
Other information	
Operating temperature:	−20 +55 °C (−4 131 °F)
Storage temperature:	−30 +70 °C (−22 158 °F)
Operating position:	any
Mounting:	DIN rail EN 60715
Protection degree:	IP40 front panel / IP20 terminals
Overvoltage category:	III.
Pollution degree:	2
Cross-wire section – solid/	max. 1× 2.5, 2× 1.5/
stranded with ferrule (mm²):	max. 1× 2.5 (AWG 14)
Dimensions:	90 × 17.6 × 64 mm
Weight:	53 g
Standards:	EN 61812-1

Connection



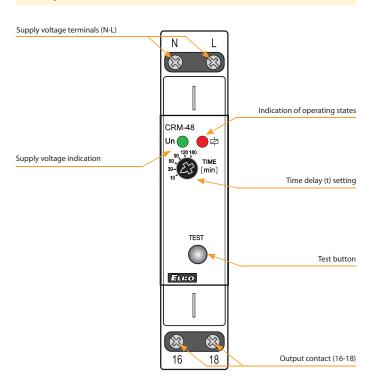
Emergency lighting connection through contactor (for I>16A)



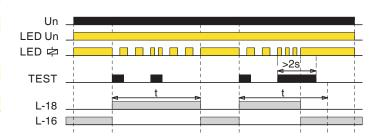
Direct emergency lighting connection (for I<16A)

- Time relay for automatic testing of emergency lighting.
- Panel button for starting the test.
- Comfortable and well-arranged time delay (t) setting by rotary switch.
- ZERO CROSS feature: closes and opens the output contact when the voltage crosses zero.
- Multifunction red LED flashes or shines depending on the operating states.

Description



Function



If the supply voltage is connected, the green LED Un lights up and at the same time the red LED indicates that the idle output contact "16" is closed. Pressing the TEST button on the device panel closes the output contact "18" and disconnects the phase wire "L" from the tested emergency lights.

After the set time delay (t) has elapsed, output contact "18" opens and emergency lighting is connected through contact "16". During the delay, the red LED flashes slowly.

Repeated short pressing of the TEST button does not affect the length of the delay. A long press of the TEST button (>2 s) ends the delay. While pressing the button, the red LED flashes quickly.